

Arrangement shown with optional trailer

XQ300 SOUND ATTENUATED 50/60 Hz

FEATURES



EMISSIONS

• EPA Tier 3 and CARB Emissions Certified for non-road mobile applications at all 50 Hz and 60 Hz ratings



CAT C9 ATAAC DIESEL ENGINE

- Utilizes ACERT® Technology
- Reliable, rugged, durable design
- Field-proven in multiple applications worldwide
- Four-stroke-cycle diesel engine combines durability with minimum weight while providing dependability and economy
- 50/60 Hz convertibility



CAT SR4B GENERATOR

- Designed to match performance and output characteristics of Caterpillar diesel engines
- Permanent magnet excitation
- Segregated AC/DC, low voltage accessory box provides single point access to accessory connections



ENCLOSURE

- Made with 12-gauge steel
- Single point lifting eye
- Sound attenuated
- Convenient hand holds and steps for safe operation
- Two coat polyester powder-coated finish

ENVIRONMENTALLY FRIENDLY DESIGN

- Sound attenuated for low noise operation
- OSHA compliant safe design
- 110% spill containment for coolant and oil
- UL 142 certified dual wall fuel tank

MULTI-VOLTAGE DISTRIBUTION PANEL

- Dual voltage, manual changeover board
- · Load door safety switch
- Rust-free hinges on rear opening door
- Adequate space for line and plug connection without interference
- Remote start and stop contacts

SINGLE-SOURCE SUPPLIER

- Complete systems designed at Caterpillar ISO 9001:2000 certified facilities
- Certified Prototype Tested with torsional analysis

WORLDWIDE PRODUCT SUPPORT

- Worldwide parts availability through the Caterpillar dealer network
- With over 1,875 dealer outlets operating in 200 countries, you're never far from the Caterpillar part you need.
- 99.7% of parts orders filled within 48 hours. The best product support record in the industry.
- Caterpillar dealer service technicians are trained to service every aspect of your electric power generation system.



FACTORY INSTALLED STANDARD AND OPTIONAL EQUIPMENT

STANDARD FEATURES					
Air Inlet System	Air cleaner, dual element Turbocharger				
Charging System	Battery charger Heavy duty charging alternator				
Control Panel	Generator controls and monitoring Fuel tank monitoring Engine controls and monitoring Digital displays				
Cooling System	Fan and belt guards Base mounted radiator Air to air aftercooling				
Distribution Panel	Lockable doors Load door safety switch (trips breaker upon door opening) Individual bus bar connections Circuit breaker with 24 VDC shunt trip Remote start/stop contacts Shore power connections				
Enclosure	Sound attenuated 12-gauge steel Lockable doors Separate vented battery compartment Single point lifting Exterior oil and water drains with interior valves Hidden exterior fuel drain Hand holds and steps Powder-coated finish				
Fuel System	Primary fuel filter/water separator UL142 dual wall fuel tank, 1667 L (440 g) Radiator-mounted fuel cooler				
Generator	Brushless, permanent magnet Coastal corrosion protection Shock mounted VR6 voltage regulator Space heater UL approved Reconnectable 240-480 volt				
Mounting System	Generator soft mounted to base Base contains integral fuel tank Skiddable structural steel design 110% oil and coolant spill containment				
Starting System	Electric starting motor Battery set with disconnect switch Jacket water heater with thermostat, shut-off valves				

OPTIONAL FEATURES				
Trailer				

LEHE5328-00 **2**

RENTAL



SPECIFICATIONS



CAT SR4B GENERATOR

Frame size
ConstructionSingle bearing, close coupled
Three phase
Insulation Class H with coastal insulation protection
IP rating22
AlignmentPilot shaft
Voltage regulator 3-phase sensing with Volts-per-Hertz
Voltage regulation ± ½% steady state/± ½%
no load to full load
TIF Less than 50
THD Less than 5%



CAT ENGINE

C9 ATAAC, 4-stroke-cycle watercooled diesel
Bore – mm (in)
Stroke – mm (in)
Displacement - L (cu in) 8.8 (537)
Compression ratio
AspirationTurbocharged-ATAAC
Engine control



CAT CONTROL PANEL – EMCP 3.2

24 Volt DC Control

NEMA 1, IP22 enclosure Lockable hinged door Enclosure mounted Single location customer connector point 16 light alarm module with alarm horn Electric fuel level gauge

Consult your Caterpillar dealer for available voltages.



TECHNICAL DATA

		XQ300			
Power Rating 60 Hz 50 Hz	ekW kVA	Standby 300 310	TMI Ref. DM8168 DM8503	Prime 275	TMI Ref DM8500
Engine and Container Information Engine model Container dimensions		C9 see chart on page 6			
Shipping Weight (Dry) Unit with trailer Unit without trailer Maximum Fuel Capacity Weight Unit with trailer Unit without trailer	kg (lb) kg (lb) kg (lb) kg (lb)		4980 (°	13,690) 10,980) 16,550) 13,840)	
Engine Lubricating Oil Capacity Engine Coolant Capacity with Radiator Fuel Tank Capacity	L (qts) L (gal) L (gal)	40 (10.55) 36 (9.5) 1516 (400)			
Fuel Consumption Fuel Consumption (75% Prime) Running Time @ 75% Prime Sound Level Standby No load @ 7 m (23 ft) Prime	L/hr (gal/hr) L/hr (gal/hr) hours dB(A) dB(A) dB(A)	89.1 (23.5) 81.3 (21.5) 63.5 (16.8) 24 74.72 70.20 73.49			
Ambient Capability	Deg C (Deg F)	43 (109.4)			

3 LEHE5328-00

RENTAL



RATING DEFINITIONS AND CONDITIONS

Meets or Exceeds International Specifications:

 NEMA MG1-32, IEC 60034, CSA, 98/37/EEC, 72/23/EEC, UL 508, UL142, ISO3046/1, ISO8528, 89/336/EEC

Standby – Output available with varying load for the duration of the interruption of the normal source power. Standby power in accordance with ISO8528. Fuel stop power in accordance with ISO3046/1, AS2789, DIN6271, and BS5514.

Prime – Output available with varying load for an unlimited time. Prime power in accordance with ISO8528. 10% overload power in accordance with ISO3046/1, AS2789, DIN6271, and BS5514 available on request.

Ratings are based on SAE J1349 standard conditions. These ratings also apply at ISO3046/1, DIN6271, and BS5514 standard conditions.


Fuel rates are based on fuel oil of 35° API [@ 16° C (60° F)] gravity having an LHV of 42 780 kJ/kg (18,390 Btu/lb) when used at 29° C (85° F) and weighing 838.9 g/liter (7.001 lb/U.S. gal).

Additional ratings may be available for specific customer requirements. Consult your Caterpillar representative for details.

LEHE5328-00

CATERPILLAR®

DISTRIBUTION PANEL



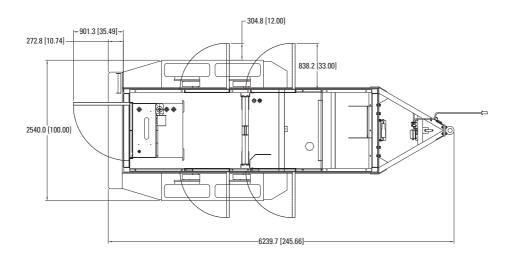
Wiring Descriptions

- 1. 1200A main breaker 240V/480V with adjustable trip and 24V DC shunt trip
- 2. Voltage change over board
- 3. 50 amp 240V branch breaker
- 4. 20 amp 240V branch breaker
- 5. 20 amp 120V branch breaker
- 6. 15 amp 120V branch breaker
- 7. 50 amp 240V twistlock receptacle
- 8. 20 amp 240V twistlock receptacle
- 9. 20 amp 120V twistlock receptacle (2x)
- 10. 20 amp 120V ground fault interrupter, (2x)
- 11. 15 amp 120V ground fault interrupter, duplex receptacle (2x)
- 12. 30 amp 120V battery charger/generator space heater receptacle
- 13. 30 amp 120V JWH receptacle
- 14. Remote start/stop contacts
- 15. 12.7 mm (½") ground stud
- 16. Load connection bus board [6.35 mm \times 101.6 mm \times 101.6 mm ($\frac{1}{4}$ " \times 4" \times 4") bus bars]

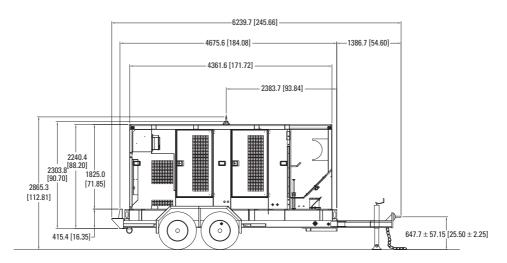
LEHE5328-00 **5**



CONTAINER DIMENSIONS — TOP VIEW



CONTAINER DIMENSIONS — RIGHT SIDE VIEW



6

Overall Dimensions								
	Pacl	kage	With Trailer					
Length	4597.4 mm	181 in	6248.3 mm	246 in				
Width	1498.6 mm	59 in	2540.0 mm	100 in				
Height	2387.6 mm	94 in	2882.8 mm	113.5 in				

LEHE5328-00



This page intentionally left blank.

LEHE5328-00 **7**

RENTAL



This page intentionally left blank.